

### Meeting the Challenge of Economic Development

Greg Steinhoff Director, Dept of Economic Development

Mike Mills Deputy Director, Dept of Economic Development

Rob Monsees Executive Director, Missouri Technology Corporation

John Gardner Vice President Research and Economic Development



#### 2007 State of the New Economy Indicators Rankings for Missouri

| Indicator                        | Rank | Indicator                | Rank | Indicator                | Rank |
|----------------------------------|------|--------------------------|------|--------------------------|------|
| IT Professionals                 | 13   | 'Gazelle' Jobs           | 31   | E-Government             | 29   |
| Managerial, Pro, Tech Jobs       | 33   | Job Churning             | 17   | Online Agriculture       | 44   |
| Workforce Education              | 38   | Fastest Growing Firms    | 27   | Broadband                | 37   |
| Immigration of Knowledge Workers | 25   | IPOs                     | 27   | High-Tech Jobs           | 31   |
| Manufacturing Value-Added        | 34   | Entrepreneurial Activity | 45   | Scientists and Engineers | 32   |
| High-Wage Traded Services        | 11   | Inventor Patents         | 37   | Patents                  | 33   |
| Export Focus of Mfg and Services | 39   | Online Population        | 24   | Industry R&D             | 30   |
| Foreign Direct Investment        | 31   | Internet Domain Names    | 34   | Venture Capital          | 26   |
| Package Exports                  | 29   | Technology in Schools    | 11   | Overall                  | 35   |

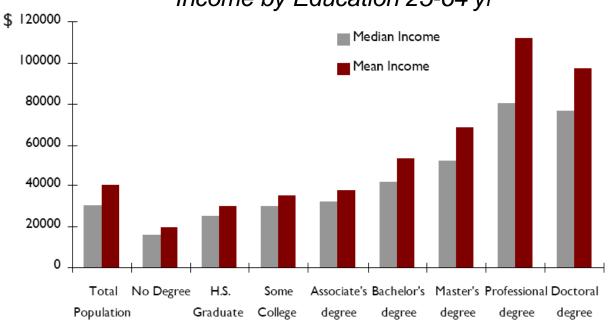


### Facing the Challenge of Economic Development

- I. Raising awareness of the pivotal role of the University in the state's future economy
- II. Recognizing the need to keep University research globally competitive
- III. Committing research to results through technology transfer
- IV. Deliberate development of new economy clusters and partnerships



#### I. Raising awareness of the pivotal role of the University in the state's future economy



Income by Education 25-64 yr

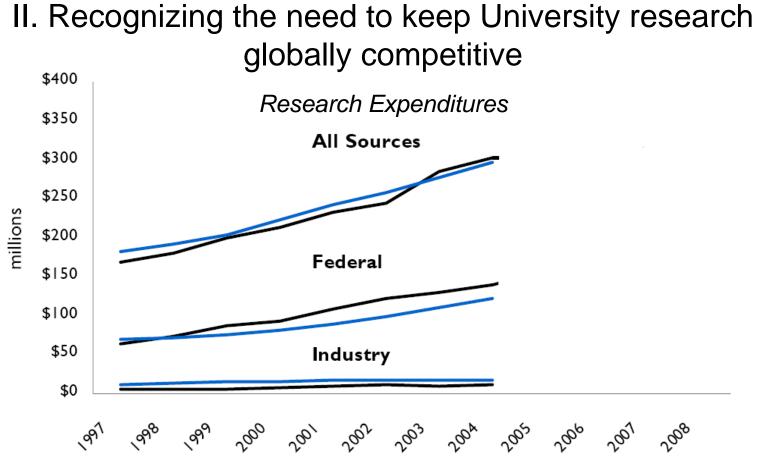
Source: U.S. Census Bureau, Current Population Survey, 2005 Annual Social and Economic Supplement.



I. Raising awareness of the pivotal role of the University in the state's future economy

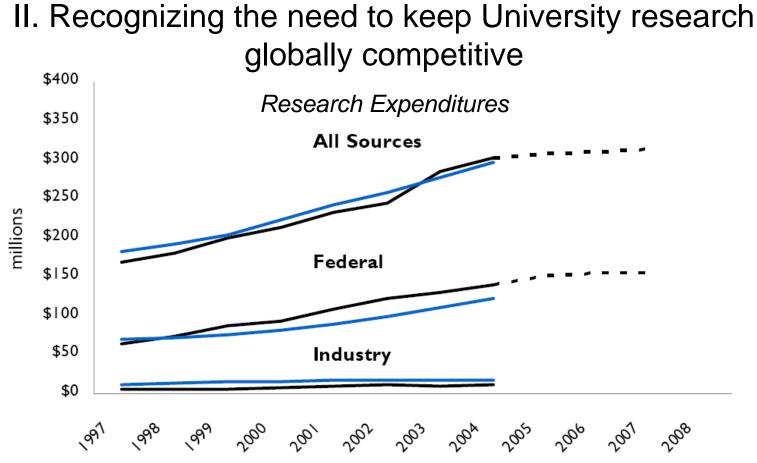
\$2.3 B revenue
5:1 ratio of direct match on state funding
26,000 employees
\$940 M in payroll
\$126 M in taxes
\$47 M in uncompensated health care
1 M Extension contacts with Missourians





NSF Actual and Projected Benchmark: Peer Group Mean

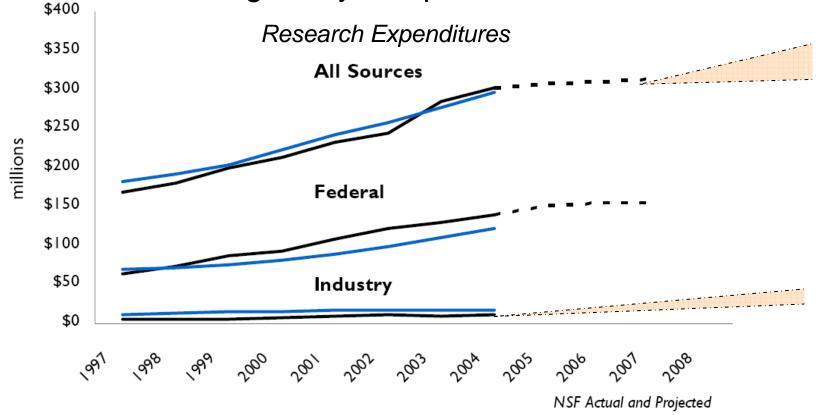




NSF Actual and Projected Benchmark: Peer Group Mean



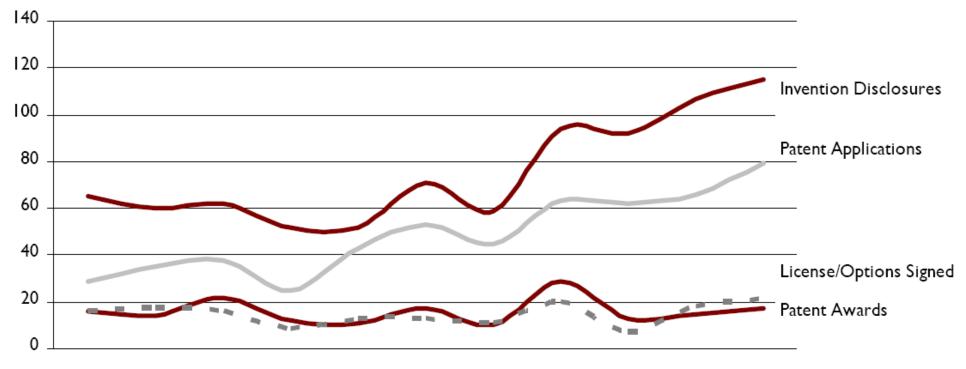
### II. Recognizing the need to keep University research globally competitive



Benchmark: Peer Group Mean



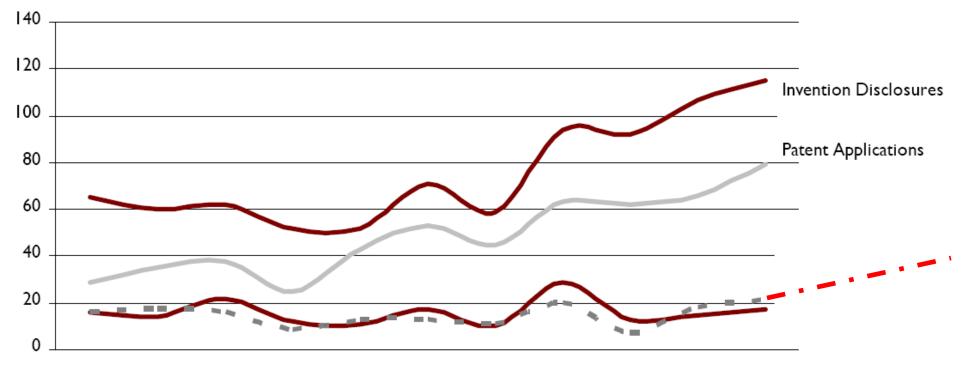
### III. Committing research to results through technology transfer



FY1997 FY1998 FY1999 FY2000 FY2001 FY2002 FY2003 FY2004 FY2005 FY2006 FY07 Est



## III. Committing research to results through technology transfer



FY1997 FY1998 FY1999 FY2000 FY2001 FY2002 FY2003 FY2004 FY2005 FY2006 FY07 Est



# IV. Deliberate development of new economy clusters and partnerships



Incubators Research Parks

Early stage angel/VC investors

UM Venture Foundation New development company



#### **Our Strategies Will Require Commitment**

- ✓ \$1M patent/IP fund for technology transfer
- ✓ New ways to deal with risk
- ✓ Better managing (not avoiding) conflicts of interest
- UM Venture Foundation, external development company to stimulate start-ups
- ✓ Incubators/park clusters at each campus and elsewhere opportunities exist